

6W High Power Laser Diode

Description

The SLD344YT has a compatible package, and allows independent thermal and electric design.

It is a high power laser diode that affords easy optical design.

Features

- High-optical power output Recommended optical power output: Po = 6.0W
- High-optical power density: 6W/400µm

(Emitting line width)

Applications

- Solid state laser excitation
- Medical use
- Material processing
- Measurement

Structure

AlGaAs quantum well structure laser diode

Operating Lifetime

MTTF 10,000H (effective value) at Po = 6.0W, Tth = $25^{\circ}C$

Absolute Maximum Ratings (Tth = 25°C)

- Optical power output
 Po
 6.6
 W
 Reverse voltage
 VR
 LD
 2
 V
 PD
 15
 V
- Operating temperature (Tth) Topr -10 to +30 °C
- Storage temperature Tstg -40 to +85 °C

Warranty

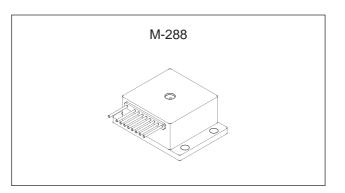
This warranty period shall be 90 days after receipt of the product or 1,000 hours operation time whichever is shorter.

Sony Quality Assurance Department shall analyze any product that fails during said warranty period, and if the analysis results show that the product failed due to material or manufacturing defects on the part of Sony, the product shall be replaced free of charge.

Laser diodes naturally have differing lifetimes which follow a Weibull distribution.

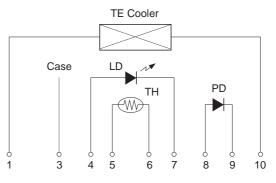
Special warranties are also available.

Sony reserves the right to change products and specifications without prior notice. This information does not convey any license by any implication or otherwise under any patents or other right. Application circuits shown, if any, are typical examples illustrating the operation of the devices. Sony cannot assume responsibility for any problems arising out of the use of these circuits.



SLD344Y⁻

Equivalent Circuit



Pin Configuration (Top View)

No.	Function
1	TE cooler (negative)
2	—
3	Case
4	Laser diode (anode)
5	Thermistor
6	Thermistor
7	Laser diode (cathode)
8	Photo diode (anode)
9	Photo diode (cathode)
10	TE cooler (positive)

Preliminary

Lieuncal and Optical Characteristics					(111 - 111e111131011e111perature, 111 - 25 C)			
Item		Symbol	Conditions	Min.	Тур.	Max.	Unit	
Threshold current		lth			1.4	3.0	Α	
Operating current		Іор	Po = 6.0W		7.0	9.0	A	
Operating voltage		Vop	Po = 6.0W		2.0	3.0	V	
Wavelength*		λρ	Po = 6.0W	790		840	nm	
Radiation angle	Perpendicular	θ⊥	Po = 6.0W	20	23	35	degree	
	Parallel	θ//		5	10	15	degree	
Positional accuracy	Position	ΔΧ, ΔΥ				±100	μm	
	Angle	$\Delta \phi \perp$	Po = 6.0W			±3	degree	
		Δφ//				±4	degree	
Differential efficiency		ησ	Po = 6.0W	0.5	1.1	1.5	W/A	
Monitor current		Imon	Po = 6.0W VR = 10V	0.2	2.0	4.0	mA	
Thermistor resistance		Rth	Tth = 25°C		10		kΩ	

Electrical and Optical Characteristics

(Tth = Thermistor temperature, Tth = 25°C)

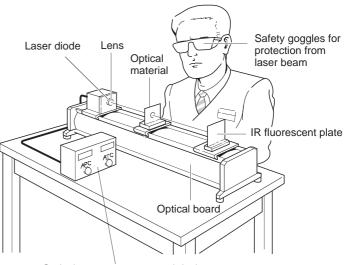
* Wavelength Selection Classification

Туре	Wavelength (nm)				
SLD344YT-1	795 ± 5				
SLD344YT-2	810 ± 10				
SLD344YT-3	830 ± 10				
Туре	Wavelength (nm)				
SLD344YT-21	798 ± 3				
SLD344YT-21 SLD344YT-24	798 ± 3 807 ± 3				

Handling Precautions

Eye protection against laser beams

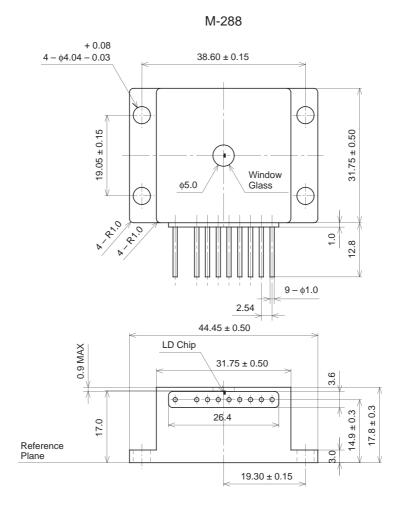
The optical output of laser diodes ranges from several mW to 10W. However the optical power density of the laser beam at the diode chip reaches 1.5MW/cm². Unlike gas lasers, since laser diode beams are divergent, uncollimated laser diode beams are fairly safe at a laser diode. For observing laser beams, ALWAYS use safety goggles that block infrared rays. Usage of IR scopes, IR cameras and fluorescent plates is also recommended for monitoring laser beams safely.



Optical power output control device Temperature control device

Package Outline

Unit: mm



SONY CODE	M-288		
EIAJ CODE			
JEDEC CODE		PACKAGE WEIGHT	150g